# JOURNAL OF PLANT PROTECTION RESEARCH

Vol. 50, No. 3 (2010)

DOI: 10.2478/v10045-010-0049-6

# STUDIES ON SEASONAL ABUNDANCE OF DIAMONDBACK MOTH PLUTELLA XYLOSTELLA (LEPIDOPTERA: YPONOMEUTIDAE) ON CAULIFLOWER CROP

Tufail Ahmad\*, Mohd Shafiq Ansari

Department of Plant Protection, Faculty of Agricultural Sciences Aligarh Muslim University, Aligarh-202002, India

Received: January 3, 2010 Accepted: July 5, 2010

**Abstract:** The studies on seasonal abundance of diamondback moth *Plutella xylostella* were conducted in two years 2004–2005 and 2005–2006. Survey data of three localities of Aligarh district showed that initial infestation by *P. xylostella* occurred when the farmers started transplantation of cauliflower seedlings, the density of *P. xylostella* ranged between 0.90 to 2.38 and 0.27 to 5.84 larvae and pupae/plant in I week of July, 2004 and 2005, respectively, and the rate of parasitization was quite low. Temperature and humidity recorded maximum and minimum i.e. 24.15° to 32.91°C and 68.60 to 91.30 percent, respectively. Population build up is usually observed in II to IV week of September. *Cotesia plutellae* was found to be a dominant larval parasitoid while, *Oomyzus sokolowskii* parasitized relatively few pupae of *P. xylostella*. 34.77°C significantly (p < 0.01) enhanced the population of DBM also on 8th September, 8th October, 2004 and 26th January, 2005. Rainfall negatively affected the DBM population in 2004–2005 and 2005–2006.

Key words: Plutella xylostella, diamondback moth, cauliflower

### INTRODUCTION

Population seasonality refers to a regular ecological event that always occurs at the same time of the year. A priori, the phenomenon is not necessarily connected with conventional climatic seasons (Campos *et al.* 2006). In tropical populations and communities of insects, seasonal cycles were frequently attributed to variations in plant availability caused by alternating dry and rainy seasons (Pinheiro *et al.* 2002; Hopkins and Memmott 2003).

Diamondback moth, Plutella xylostella (Lepidoptera: Yponomeutidae) is recorded as a major and oligophagous pest with the larvae feeding specially on the members of the family cruciferae (Thorsteinson 1953), cabbage, Chinese cabbage, cauliflower, broccoli, knol khol, radish, turnip and mustard. It has been recorded since 1746 (Harcourt 1962) and believed to have originated in Mediterranean region (Harcourt 1954), which is also the place of origin of some of the important crucifer crops (Tsunoda 1980). It has now been recorded from at least 128 countries or territories of the world and believed to be most universally distributed of all Lepidoptera (Talekar and Shelton 1993). In India, diamondback moth was first recorded on crucifer vegetables in 1914 (Fletcher 1914) and now it is distributed all over India wherever crucifers are grown and outbreak of P. xylostella was reported by (Ahmad et al. 2009) at Aligarh, India.

Seasonal incidence of *P. xylostella* was studied in different agro-climatic conditions of India (Sachan and Sriv-

astava 1972; Jayarathnam 1977). High build up larval population has been reported during February and March (late-winter) and April–August (summer and mild rainy season) (Sachan and Srivastava 1972). However, Jayarathnam (1977) and Nagarkatti and Jayanth (1982) found significantly high build up population during rainy season (July–September) as compared to other seasons. DBM can be found on crucifers throughout the year provided that the host crop is planted continuously. Heavy rain is also one of the important factors affecting DBM's abundance (Leu and Lee 1984; Talekar and Lee 1985).

# **MATERIALS AND METHODS**

#### Survey of local area

Seasonal abundance of *P. xylostella* and its parasites were studied in three cauliflower cultivated area of Aligarh. Survey was conducted from the month of July 2004 to April 2005 and the same time in 2005–2006 at Mathura Road, G.T. Road and Punjipur village. Three fields were selected from each locality and at least ten samples were taken randomly from each field at an interval of 10 days.

# Population sampling

Collected materials were brought to laboratory from each field and the number of larvae and pupae of *P. xy-lostella* and cocoons of parasitoids were counted. Larvae

<sup>\*</sup>Corresponding address: tufailrm@gnmail.com; mohdsansari@yahoo.com

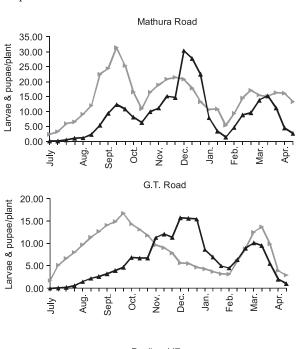
and pupae were kept separately in glass jars and were provided with fresh leaves of cauliflower till pupation. Sick and sluggish larvae were sorted out and kept for parasitoid emergence. Cocoons of parasitoid were also kept separately in jars for their emergence. The emerged adults of parasitoids were then identified.

#### Statistical analysis

The data was analyzed statistically by the application of SPSS and Minitab version 10 for correlation, Analysis of variance (ANOVA) and further subjected to test of significance. Meteorological data was also collected from Meteorological Station, Department of Physics, Aligarh Muslim University Aligarh, India.

#### **RESULTS**

Seasonal abundance of *P. xylostella* was determined on cauliflower from July 2004 to April 2005 and July 2005 to April 2006 at district Aligarh. Three localities were surveyed i.e. Mathura Road, G.T. Road and Punjipur village, which are major cultivating areas where the farmers are taking three consecutive crops of cauliflower from July to April.



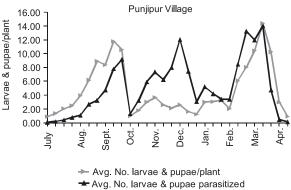
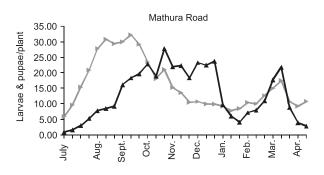
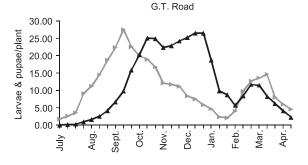


Fig 1. Seasonal abundance of *P. xylostella* on cauliflower (2004–2005)

The initial infestation of *P. xylostella* occurred in the above mentioned localities on transplanted cauliflowers in I week of July 2004 and 2005 where an average density of *P. xylostella* ranged between 0.90 to 2.38 and 0.27 to 5.84 larvae and pupae/plant, respectively and the rate of parasitization was quite low. During this period the temperature fluctuated between 24.15 to 32.91°C with relative humidity 68.60 to 91.30 percent. Rainfall during 10 days was 56.25 to 88.24 mm in 2004 and 2005, respectively (Fig. 1, 2).





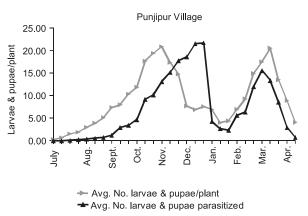


Fig. 2. Seasonal abundance of *P. xylostella* on cauliflower (2005–2006)

A significant increase of the population of *P. xylostella* i.e. 8.93 to 22.47 and 5.08 to 29.38 larvae and pupae/plant was observed on the last week of August 2004 and 2005, respectively. During this period temperature ranged from 25.20 to 35.00°C with relative humidity of 64.27 to 80.82 percent and the total rainfall during 10 days was 115.95 mm in 2004 and 26.59 to 35.46°C and 49.40 to 65.30 percent relative humidity and a very scanty rain of about 16.20 mm was in 2005. Peak population i.e. 31.43 larvae and pupae/plant was monitored in III week of September 2004 at Mathura Road, 16.72 larvae and pupae/plant on

www.journals.pan.pl

Journal of Plant Protection Research 50 (3), 2010

30th September 2004 at G.T. Road and 11.78 in III week of September 2004 at Punjipur village but parasitization was found to be less than 10 percent (Fig. 1) at a temperature of 23.30 to 33.27°C with relative humidity of 70.50 to 79.00 percent and 14.00 mm rainfall was in 10 days during III week of September 2004 although scanty rainfall also occurred in II and IV week of September 2004.

Although, a significant increase in population of *P. xy*lostella was also observed in II fortnight of August 2005 at both Mathura Road and G.T. Road while peak population occurred on III week of September and reaching to 32.23 larvae and pupae/plant at Mathura Road, 27.54 at G.T. Road and 17.63 at Punjipur village (Fig. 2). Moreover, rate of parasitization was 10 percent at different localities and at that time temperature ranged between 23.44 to 30.93°C and relative humidity of 71.60 to 89.20 percent, while 7.80 mm was the rainfall during this period of about 10 days. Population of P. xylostella decreased slowly from September to the harvesting of third crop in the first fortnight of April 2005.

Whereas, parasitism increased gradually and peak occurred in the II fortnight of December 2004 where it is about 35.52 percent at Mathura Road at a temperature of 10.18 to 22.51°C and relative humidity of 67.10 to 73.40 percent. At G.T. Road parasitism was 41.52 percent in IV week of December 2004 at 9.29 to 19.50°C and 72.90 to 80.00 percent relative humidity. The highest i.e. 41.33 percent parasitism was recorded in II week of December 2004 at Punjipur village where the temperature ranged between 10.47 to 22.57°C and 67.40 to 80.50 percent relative humidity. Rate of parasitization decreased gradually from the II fortnight of December 2004 to February 2005 and then another peak was obtained in III week of March 2005 at Mathura Road at temperature of 16.33 to 33.00°C and relative humidity of 40.20 to 88.10 percent with a scanty rain of about 1.20 mm. Parasitism did not increase further but decreased slowly to 5.20 percent at G.T. Road in III week of April 2005. At Punjipur village parasitism decreased from II week of December 2004 and then increased in III week of February 2005 where density of parasite was found to be 15.84 percent at temperature of 8.55 to 22.01°C and relative humidity ranged from 36.00 to 79.25 percent.

The highest population of DBM was found on 18th September 2005 and then began to decrease and an increase was monitored in III week of March 2006, where 17.49 larvae and pupae/plant were monitored at a temperature fluctuating between 13.41 to 24.84°C and relative humidity of 59.30 to 89.00 percent. P. xylostella continued to infest even after 15th April 2006 where temperature ranged from 22.38 to 38.43°C and relative humidity was 42.80 to 71.00 percent.

However, parasitism tended to increase from the month of October to December 2005 and peak was obtained on IV week of December 2005 where it reached 40.78 percent at temperature of 5.41 to 20.35°C and relative humidity ranged from 48.10 to 94.00 percent. The parasitism decreased to 14.31 percent in the I week of January 2006 at a temperature ranging from 3.87 to 16.00°C with a relative humidity of 44.20 to 94.60 percent and while another small peak (20.78 percent) was observed on

III week of March 2005 at temperature of 13.41 to 24.84°C and relative humidity of 59.30 to 89.60 percent at Mathura Road. At G.T. Road, rate of parasitism found to be increased from 3.61 percent on II fortnight of September 2005 to 46.64 percent on the last days of December 2005 at temperature of 5.41 to 20.35°C with relative humidity of 48.10 to 94.00 percent, while parasites continued to parasitize the larvae of DBM throughout the month of January 2005 and even after in the months of February, March and April in 2006. At Punjipur village, parasitism was found increasing from IV week of September to III week of December 2005 where peak (37.33 percent) was obtained at temperature of 2.75 to 21.29°C and 48.00 to 88.60 percent relative humidity and about 3 percent decrease in parasitism was recorded after 10 days i.e. on 28th December 2005 and then a significant decrease was monitored from January to mid April 2006. C. plutellae Kurdjumov was found to be dominant larval parasitoid while Oomyzus sokolowskii Kurdjumov parasitized relatively few pupae of P. xylostella. Some larval and pupal parasitoids were also recorded in the present study but not yet identified.

Seasonal abundance of P. xylostella and its parasite was subjected to Pearson's correlation test that showed a positively/negatively significant/nonsignificant reaction with environmental conditions (Table 1, 2). In 2004-2005, high temperature caused a positively/negatively significant/non significant effect on the perpetuation of DBM. 34.77°C significantly (p < 0.01) enhanced the population of DBM also on 8th September, 8th October 2004 and 26th January 2005. An erratic correlation was computed in relation to minimum temperature. While, average temperature favourably/unfavourably affected the density of the P. xylostella. Higher range of humidity in the month of July and I fortnight of August caused a negative effect on population P. xylostella. However, minimum humidity did not considerably affect the population of DBM and almost the same result was obtained in relation to average humidity. Rainfall in the first 10 days of July 2004 and in II week of March 2005 caused a negatively significant (p < 0.01, p < 0.05) effect on the population of *P. xylostella*. Generally, rainfall negatively affected the DBM in 2004– 2005. During 2005–2006, almost the same type of variable correlations were obtained for maximum, minimum and average temperature and relative humidity, while rainfall severely affected the population of P. xylostella on 20th August, 19th September and 9th October 2005, while insignificant correlation was calculated for the rest of observation period.

The rate of parasitization was correlated positively/ negatively significant/non-significant to maximum, minimum and average temperature as well as maximum, minimum and average humidity during 2004-2005 and 2005-2006. Rainfall was sometimes favourable/unfavourable for perpetuation of parasites during both years of study (Table 1, 2).

Studies on seasonal abundance of Diamondback moth Plutella xylostella (Lepidoptera: Yponomeutidae)...

Table 1. Correlation between abiotic factors and P. xylostella and its parasites (2004–2005)

	Max Temp	rime cime	Min Temp	, Lemn	AvoT		May RH	ВН	Min	Min R H	Avo RH	На	Rainfall	
Date	4	r æ	4	8	4	8	A	æ	4	82	A	22	4	2
01 07 2004	20.0	0110	0.10	0000	66.0	210	76.0	010	0.17	66.0	0.17	20.0	0.717**	0.25
10-07-2004	0.20	0.140	0.07	70.050	7.00	0.12	51.00	0.10	0.17 -0.05	0.44	0.17	0.33	0.43	0.37
20-07-2004	*099.0-	-0.130	-0.05	0.08	-0.43	-0.02	-0.39	0.3	.753**	-0.14	-0.14	0.32	-0.13	-0.13
30-07-2004	-0.39	0.04	0.03	-0.34	-0.21	-0.17	-0.35	-0.24	531*	-0.42	0.940	0.16	-0.070	-0.13
09-08-2004	0.710**	0.830**	-0.29	-0.170	0.3	0.509*	0.25	-0.23	.643*	0.44	0.14	0.32	-0.15	-0.31
19-08-2004	-0.35	-0.260	-0.46	0.050	-0.603*	-0.15	0.17	-0.22	0.45	0.41	0.39	0.16	-0.3	0.19
29-08-2004	0.22	0.420	-0.11	90.0	0.1	0.38	-0.14	-0.24	0.21	0.11	0.585*	-0.43	0.25	0.15
08-09-2004	0.574*	0.714**	0.684*	0.790**	0.717**	0.855**	815**	-0.862**	-0.2	-0.480	0.618*	0.26	-0.36	0.36
18-09-2004	-0.2	-0.39	-0.46	-0.36	-0.665*	-0.701*	0.05	0.16	507*	-0.510	0.41	0.17	-0.36	-0.12
28-09-2004	0.21	0.548*	-0.02	-0.04	0.16	0.44	-0.36	-0.46	-0.44	596*	0.14	0.01	-0.41	0.26
08-10-2004	0.526*	0.605*	-0.37	-0.520*	0	-0.08	-0.46	-0.5	-0.04	0.05	0.701*	873**	-0.37	0.330
18-10-2004	0.03	-0.16	0.537*	0.518*	0.47	0.37	-0.649*	-0.16	*099	0.240	-0.38	-0.33	1	ı
28-10-2004	0.04	-0.22	-0.05	0.14	-0.01	90.0-	-0.12	-0.31	0.47	0.04	-0.584*	0.775**	I	1
07-11-2004	0.16	0.44	-0.822**	-0.470	537*	80.0-	-0.755**	-0.350	0.37	0.2	-0.18	-0.11	ı	I
17-11-2004	0.25	-0.12	0.33	0.531*	0.34	0.15	0.11	0.12	0.24	0.2	-0.08	0.050	ı	1
27-11-2004	0.25	-0.12	-0.23	-0.22	-0.21	0.17	0.17	0.27	0.23	0.15	0.4	-0.09	1	ı
07-12-2004	-0.09	0.29	-0.18	-0.18	-0.29	-0.35	-0.811**	-0.806**	-0.49	-0.550*	-0.44	-0.18	1	I
17-12-2004	-0.23	-0.3	-0.26	-0.4	-0.1	-0.26	0.558*	0.671*	0.39	0.49	0.31	0.28	1	ı
27-12-2004	0.18	0.04	-0.22	-0.36	-0.551*	-0.610	0.518*	0.33	-0.09	-0.19	-0.13	0.29	1	ı
06-01-2005	-0.48	-0.38	-0.24	-0.3	-0.582*	601*	-0.31	-0.07	0.37	0.120	0.801**	0.819**	1	I
16-01-2005	-0.44	617**	-0.25	-0.31	-0.41	-0.551*	0.496	0.15	-0.54	-0.47	0.500*	0.613*	1	I
26-01-2005	0.704*	0.584*	0.15	-0.41	0.563*	0.45	0.13	-0.13	-0.4	-0.22	0.48	0.22	1	I
05-02-2005	0.04	-0.720**	-0.11	-0.29	0.14	-0.811**	-0.25	-0.524*	-0.05	0.671*	0.23	0.1	1	I
15-02-2005	-0.26	-0.25	-0.44	0.41	-0.35	-0.44	.697*	-0.12	.702*	0.13	0.24	0.33	1	1
25-02-2005	0.08	-0.2	0.39	0.505*	-0.16	0.04	-0.25	0.682*	-0.42	-0.030	-0.24	0.25	ı	ı
07-03-2005	0.41	-0.33	0.53	0.515*	0.39	-0.05	-0.19	0.588*	-0.2	90.0-	-0.24	0.26	1	ı
17-03-2005	0.01	572*	0.06	0.24	-0.29	0.11	-0.46	-0.05	-0.34	0.719**	0.26	0.010	1	1
27-03-2005	-0.44	-0.14	0.16	0.22	0.120	0.16	-0.628*	-0.11	-0.29	0.579*	0.730**	0.535*	1	I
05-04-2005	0.05	0.04	0.46	0.06	0.618*	0.13	0.820**	0.13	-0.12	0.22	0.33	0.39	1	1
15-04-2005	0.180	0.080	0.23	-0.05	0.3	0.13	-0.45	0.510	-0.07	-0.21	0.630*	-0.665*	ı	ı

A – No. of DBM larvae and pupae/plant; B – percent parasitized; \*\* significant at 0.01 level; \* significant at 0.05 level Max. – Maximum; Min. – Minimum; Avg. – Average; Temp. – Temperature; R.H. – Relative Humidity

900
5–2
2005
$\sim$
arasites
ara
its p
d it
an
ella
lost
xh
l P.
and
LS 9
factors
c fe
iotic
ap
een
etw
Ъ
ion
elatio
orr
Ŭ
Table 2.

	Max. Temp	Temp.	Min. Temp.	Femp.	Min. Temp. Ave. Temp. Ave. Temp. Ave. Temp.	emp.	Max. R.H.	R.H.	Min.	Min. R.H.	Avg. R.H.	R.H.	Rainfall	fall
Date	A	В	A	В	A	В	A	В	A	В	A	В	A	В
01-07-2005	-0.11	-0.13	0.17	0.29	0.03	0.1	0.44	0.04	0	0.070	-0.21	0.23	-0.2	0.22
10-07-2005	-0.09	-0.19	0.49	-0.150	0.23	-0.24	-0.04	-0.18	-0.15	90:0	-0.28	0	-0.29	0.170
20-07-2005	573*	-0.18	090.0	90:0-	-0.29	-0.15	-0.562*	0.260	90.0	0.14	-0.1	0.25	-0.13	0.03
30-07-2005	0.32	0.39	0.470	0.05	0.46	0.25	0.17	0.08	-0.370	-0.17	-0.49	-0.27	-0.31	0.26
09-08-2005	-0.11	0.44	0.01	-0.070	0.380	0.3	-0.04	0.41	0.2	-0.07	0.100	-0.05	-0.210	0.24
19-08-2005	0.22	0.22	0.07	0.3	0.15	0.517*	-0.24	-0.668*	-0.551*	-0.14	-0.576*	-0.3	-0.592(*)	-0.34
29-08-2005	0.01	-0.07	0.05	0.26	0.24	0.48	-0.1	0.3	0.05	-0.05	0.010	-0.1	-0.12	0.19
08-09-2005	0.514*	0.506*	0.685*	0.36	.989	0.49	0.25	0.03	0.13	90:0	-0.47	-0.330	-0.24	-0.17
18-09-2005	0.16	0.46	0.24	0.1	0.05	-0.2	-0.150	0.33	-0.607*	-0.46	-0.28	-0.460	-0.552*	0.541*
28-09-2005	0.21	0.31	-0.08	0.05	0.25	-0.01	0.02	0.5	-0.24	-0.06	-0.3	-0.090	0.140	0.08
08-10-2005	0.520	0.54	-0.26	-0.603*	0.340	-0.21	0.05	0.17	0.15	-0.13	0.28	-0.05	-0.935**	0.573*
18-10-2005	-0.21	-0.43	-0.47	0.13	-0.44	0.1	0.32	-0.45	-0.3	0	-0.14	0.030	-0.449	0.34
28-10-2005	0.31	-0.04	-0.27	66.0-	-0.29	0.05	0.19	-0.39	-0.4	4.0-	-0.4	-0.43	-	I
07-11-2005	0.687*	0.507*	-0.26	0.21	-0.02	0.4	-0.14	0.49	-0.150	0	-0.23	0.04	Ι	ı
17-11-2005	-0.03	0.03	0.528*	0.33	0.26	0.2	-0.526*	0.874**	-0.19	-0.15	-0.17	-0.17	ı	ı
27-11-2005	-0.16	0.32	0.04	60'0-	-0.09	0.16	-0.29	0.35	80.0	-0.12	0.080	-0.060	Ι	ı
07-12-2005	-0.578*	-0.33	0.28	-0.020	-0.1	-0.23	-0.26	0.25	0.1	-0.29	-0.09	-0.721**	I	ı
17-12-2005	-0.03	0.15	-0.4	-0.34	-0.29	-0.18	0.01	0.280	0.527*	0.29	0.581*	0.46	-	1
27-12-2005	-0.36	-0.16	-0.19	-0.3	-0.603*	-0.47	-0.579*	0.44	-0.26	-0.23	-0.04	-0.27	Ι	ı
06-01-2006	-0.35	-0.613*	-0.2	-0.22	-0.330	-0.504*	0.44	0.04	-0.36	-0.01	-0.44	0.16	-0.01	0.24
16-01-2006	0.27	0.780**	-0.110	-0.693*	0.32	.699%	-0.04	-0.18	-0.12	647(*)	-0.13	-0.547*	I	ı
26-01-2006	0.15	-0.190	0.603*	-0.33	0.32	0.695*	-0.562*	0.260	0.06	90.0-	0.070	0	1	ı
05-02-2006	0.380	-0.23	0.15	-0.39	0.35	-0.37	0.17	0.08	0.12	.641(*)	0.37	-0.17	I	ı
15-02-2006	-0.03	0.03	-0.35	0.735**	-0.37	0.22	-0.04	0.41	0.34	-0.19	0.270	-0.33	1	ı
25-02-2006	60.0	-0.22	0.17	0.4	0.44	0.35	-0.24	-0.778*	-0.340	0.27	-0.29	0.49	-0.23	0.18
07-03-2006	0.47	-0.04	0.27	0.09	0.25	-0.24	-0.1	0.3	0.13	0.160	-0.21	0.594(*)	ı	
17-03-2006	0.160	-0.43	0.07	0.030	0.13	0.09	0.25	0.03	-0.08	0.584*	-0.34	0.53	-0.03	0.09
27-03-2006	0.08	0.07	-0.03	0.616*	0.01	0.584*	-0.150	0.33	0.15	0.25	-0.23	0.27	I	I
05-03-2006	090.0	0.4	-0.32	-0.21	-0.31	-0.24	0.02	0.5	-0.13	-0.16	-0.01	0.22	ı	ı
15-04-2006	-0.06	-0.09	0.01	-0.37	0.07	-0.2	0.05	0.17	-0.47	0.170	-0.637*	0.46	I	ı

A – No. of DBM larvae and pupae/plant; B – percent parasitized; \*\* significant at 0.01 level; \* significant at 0.05 level Max. – Maximum; Min. – Minimum; Avg. – Average; Temp. – Temperature; R.H. – Relative Humidity

www.journals.pan.pl

# **DISCUSSION**

Seasonal abundance of P. xylostella on cauliflower was significantly/non-significantly affected by temperature, humidity and rainfall as well as parasites in three localities of Aligarh i.e. Mathura Road, G.T. Road and Punjipur village from July 2004 to April 2005 and in the same months in 2005-2006. A number of abiotic and biotic mortality factors interacting together that affect the natural intrageneration population dynamics of P. xylostella (Keinmeesuke et al. 1992; Syed and Abro 2003). A significantly high build up of larval population of P. xylostella was monitored during rainy season (July-September) as compared to other factors (Nagarkatti and Jayanth 1982). Climatic conditions, including higher temperatures and decreased rainfall were cited as major factors which regulate the population dynamics of P. xylostella (Harcourt 1986) while hot and dry conditions are known to be conducive for *P. xylostella* (Shelton 2001). Talekar and Shelton (1993) suggested that inversed temperatures can lead to the production of more generations per season. Although egg production and larval survival of P. xylostella are inhibited by temperature above 30°C (Yamada and Kawasaki 1983). Kuwahara et al. (1995) reported that P. xylostella maintained consistently high population density through the year even during hottest season of March to May. High temperature (Hawang 1970; Leu and Lee 1984), food availability and heavy rain (Leu and Lee 1984; Talekar and Lee 1985) are important factors affecting the DBM population. It was suggested by Campos et al. 2006 that seasonal growth in tropical population of P. xylostella may be largely dependent on annual pattern of atmospheric circulation. The present finding also showed that maximum humidity adversely affected the population of P. xylostella. Contrary to that Yamada and Kawasaki (1983) suggested that rates of hatching, pupation and adult emergence were not affected by the levels of humidity.

In the rainy season, larval population of P. xylostella decreased down and significantly/non-significantly unfavourable for the immature stages in the present study. It was confirmed by Talekar and Shelton (1993) that rain can dislodge the larvae of P. xylostella from the plants and can drow the larvae in the water in the soil. Iga (1985) reported that almost 100 percent mortality of I-II instars of P. xylostella and a range of 14.30 to 71.40 percent mortality of III-IV instar larvae might be due to rain. While, Sivaparagasam et al. (1988) found that rainfall generally washed off 38 percent eggs of P. xylostella and also I instars were found to be susceptible to drowning when they are trapped in water at the leaf axel. It was thoroughly studied and stated by Kobori and Amano (2003) that 1 hour of simulated rain resulted 95.30 percent drop off of I instar, 72.00 percent II instar, 60.70 percent III instar and 42.70 percent IV instar. Falling rate of eggs of P. xylostella are significantly higher on the upper surface than the lower surface of cabbage leaves, direct impact by rain drops, washing off by water flowing across the leaf surfaces and secondary impacts from drops hitting the soil and ricocheting soil and water particles back at the leaves. Ayalew et al. (2006) reported that rainfall and

maximum temperature significantly influenced DBM numbers and parasitoid activity. Dennill and Pretorious (1995) demonstrated that high infestation levels by DBM are a result of excessive insecticide applications and also because of the history of *P. xylostella* resistance rather than favourable conditions (Shelton *et al.* 2000) while the DBM attacks are often attributed to the lack of effective of these natural enemies (Talekar and Shelton 1993). The same result is found in the present study that in II fortnight of September and I week of October, parasitization was insignificantly low and did not provide any control on the infestation level by DBM.

Parasitism reached to 41.52 percent at temperature fluctuating between 9.29 to 19.50°C with relative humidity of 67.10 to 73.40 percent in 2004, while 46.64 percent parasitism at a temperature of 5.41 to 20.35°C and relative humidity ranging between 48.10 to 94.00 percent was observed in IV week of December 2005 in the present studies. It was reported by Mosiane et al. (2003) that C. plutellae was most abundant throughout the year and accounted for 55 percent parasitism of P. xylostella. C. plutellae was also found cause more than 16–70 percent larval parasitism in Gujarat (Yadav et al. 1975) and Bangalore (Jayrathanam 1977; Nagarkatti and Jayanth 1982) followed by O. sokolowskii causing 28-96 percent (Jayrathanam 1977). However, C. plutellae was the dominant larval parasitoid in several parts of India and probably capable of 85.70 percent parasitism (Chandramohan 1994). Chauhan and Sharma (2002) found that a total parasitization by all parasitoids varied from 13.4 to 78.3 percent in the period of 1993, 1994 and 1995 and also found that Diadromus collaris was the dominant species. Xu et al. (2001) reported 33.6 percent parasitism for III instar larvae and 53.6 percent for the IV instar larvae of P. xylostella mainly by D. insulare and M. plutellae in Geneva, New York. D. fenestralis was more active at a temperature of 15.27°C, while *D. collaris* at 27–32°C (Chauhan and Sharma 2002). Parasitism by C. plutellae and O. sokolowskii reached to 18-52.5 percent (Alam 1991) and an average of 75 percent DBM larvae were parasitized (Alam 1991). Navatha and Murthy (2006) observed a higher rate of parasitism (60.00 percent) during August on DBM in South Indian region. Among the parasitoid of DBM, only Brachymeria excarinata was reported as a potential pupal parasitoid (Lingappa et al. 2000).

# **CONCLUSIONS**

- 1. Attempts were made in the present study to investigate the seasonal abundance of *P. xylostella* at Aligarh district by surveying three localities, which are major producers of cauliflower and farmers are, generally cultivating three consecutive crops of cauliflower from July to April every year.
- Initial infestation of *P. xylostella* was in a range of 0.90– 2.38 and 0.27–5.84 larvae and pupae/plant and rate of parasitisation was quite low in I week of July, 2004 and 2005, respectively in three localities i.e. Mathura Road, G.T. Road and Punjipur village.
- 3. Peak population i.e. 31.43 larvae and pupae/plant was recorded in III week of September 2004 at Mathura

- Road. Whereas, rate of parasitization was less than 10 percent while, in the same week of September, 2005 maximum density i.e. 32.23 larvae and pupae/plant was obtained with about 10 percent parasitization
- 4. From September onwards during both years of study, density of P. xylostella decreased down slowly up to harvesting of third crop of cauliflower in the month of April 2005 and 2006. Parasitization was found to be highest i.e. 41.52 percent in IV week of December 2004 where the temperature ranged between 9.29 to 19.50°C with relative humidity of 72.90 to 80.00 per-
- 5. Parasitization was found to be decreased down from January to April 2005 and the same was recorded in 2006. C. plutellae was recorded as a dominant larval parasitoids and O. sokolowskii parasitized a few pupae of P. xylostella.

#### **ACKNOWLEDGEMENTS**

The author are thankful to the Chairman of Department of Plant Protection, Aligarh Muslim University Aligarh for providing necessary and basic facilities.

# **REFRENCES**

- Ahmad T., Ansari M. Shafiq, Haidar Ali. 2009. Outbreak of diamondback moth, P. xylostella in Aligarh, India. Trends Biosci. 2 (1): 10-12.
- Alam M.M. 1991. Diamondback moth and its natural enemies in Jamaica and some other Caribbean Islands. p. 233-243. In: Proc. II Interntl. Workshop "Management of Diamondback Moth and Other Crucifer Pests" (N.S. Talekar, ed.). AVRDC. Shanhua, Taiwan, 587 pp.
- Ayalew G., Baumgartner J.O., Callistus K.P.O., Lohr B. 2006. Analysis of population dynamics of diamondback moth, P. xylostella (Lepidoptera: Plutellidae) at two sites in central Ethiopia, with particular reference to parasitism. Biocontrol Sci. Technol. 16 (6): 607-618.
- Campos W.G., Schoereder J.H., Desouza O.F. 2006. Seasonality in neotropical populations of Plutella xylostella (Lepidoptera): resource availability and migration. Popul. Ecol. 48: 151-158.
- Chandramohan N. 1994. Seasonal incidence of diamondback moth, P. xylostella L. and its parasitoids in Nilgiris. J. Biol. Con. 8: 77-80.
- Chauhan U., Sharma K.C. 2002. Status of biocontrol agents of P. xylostella (L.) (Lepidoptera: Yponomeutidae) in hilly regions of the north-west Himalayas, India. p. 204-211. In: Proc. Interntl. Symp. (A.A. Kirk, D. Bordat, eds.). CIRAD, Montpellier, France, 21–24 October 2002.
- Dennill G.B., Pretorius W.L. 1995. The status of diamondback moth, P. xylostella (L.) (Lepidoptera: Plutellidae) and its parasitoids on cabbages in South Africa. Afr. Entomol. 3: 65-71.
- Fletcher T.B. 1914. Some South Indian Insects. Superintd. Govt. Press, Madras. Acad. Sci., USA 88: 5119-5123.
- Harcourt D.G. 1954. The Biology and Ecology of the Diamondback Moth, Plutella maculipennis (Curt.) in Eastern Ontario. Ph.D. thesis. Cornell Univ., Ithaca, NY, 107 pp.

- Harcourt D.G. 1962. Biology of cabbage caterpillars in eastern Ontario. Proc. Entomol. Soc. Ont. 93: 61-75.
- Harcourt D.G. 1986. Population dynamics of the diamondback moth in Southern Ontario. p. 3-15. In: "Management of Diamondback Moth and other Crucifer Pests: Proc. I Interntl. Workshop" (N.S. Talekar, ed.). Tainan, Taiwan, 11-15 March
- Hwang C.T. 1970. Ecology of diamondback moth. (in Chinese). p 43-44. In: "Proceedings of Symposium on Vegetable Pest Insects". College of Agriculture, Department of Plant Pathology and Entomology, National Taiwan University, Taipei, Taiwan, ROC.
- Hopkins G.W., Memmott J. 2003. Seasonality of a tropical leaf mining moth: leaf availability versus enemy-free space. Ecol. Entomol. 28 (6): 687-693.
- Iga M. 1985. The seasonal prevalence of occurrence and the life tables of the diamondback moth, P. xylostella (L.) (Lepidoptera: Yponomeutidae). Jap. J. Appl. Entomol. Zool. 29 (11): 9 - 125
- Jayarathnam K. 1977. Studies on the Population Dynamics of the Diamondback Moth, P. xylostella (L.) (Lepidoptera: Yponomeutidae) and Crop Loss Due to the Pest in Cabbage. Ph.D. thesis. Univ. Agric. Sci. Bangalore, 215 pp.
- Keinmeesuke P., Vattanatangum A., Sarnthoy O., Sayampol B., Miyata T., Saito T., Nakasuji F., Sinchaisri N. 1992. Life table of diamondback moth and its egg parasites, Trichogrammatoidea bactrae in Thailand. p. 309-315. In: "Management of Diamondback Moth and Other Crucifer Pests", (N.S. Talekar, ed.). Proc. 2nd Int. Workshop. 10-14 December 1992. AVRDC. Shanhua, Taiwan.
- Kobori Y., Amano H. 2003. Effect of rainfall on a population of the diamondback moth, P. xylostella (Lepidoptera: Plutellidae). Jap. Appl. Entomol. Zool. 38 (2): 249-253.
- Kuwahara M., Keinmeesuke P., Shirai Y. 1996. Seasonal trend in population density and adult body size of the diamondback moth, P. xylostella (L.) (Lepidoptera: Yponomeutidae), in Central Thailand. Jap. J. Appl. Entomol. Zool. 30 (4):
- Leu F.M., Lee H.S. 1984. Observation of the life history of diamondback moth, P. xylostella (L.) in whole year. J. Agric. Res. China 33: 424-430.
- Lingappa S., Basavanagoud K., Kulkarni K.A., Roopa S.P., Kambrekar D.N. 2000. Threat to vegetable production by diamondback moth and its management strategies. IPM Syst. Agric.: 235-248.
- Mosiane S.M., Kfir R., Villet M.H. 2003. Seasonal phenology of the diamondback moth, P. xylostella (L.), (Lepidoptera: Plutellidae) and its parasitoids on canola, Brassica napus (L.), in Gauteng province, South Africa. Afr. Entomol. 11 (2): 277-285.
- Nagarkatti S., Jayanth K.P. 1982. Population dynamics of major insect pests of cabbage and of their natural enemies in Bangalore district (India). p. 325-347. In: Proc. Int. Conf. Plant Protec. Tropics. Malaysian Plant. Protec. Soc. Malaysia, 1-4 March 1982.
- Navatha S., Murthy K.S. 2006. Host preference for oviposition and feeding by diamondback moth, P. xylostella (L.). Ann. Plant. Protec. Sci. 14 (2): 283-286.
- Pinheiro F., Diniz I.R., Coelho D., Bandeira P.S. 2002. Seasonal pattern of insect abundance in the Brazilian cerrado. Austral. Ecol. 27 (2): 132-136.



- Sachan J.N., Srivastava B.P. 1972. Studies on seasonal incidence of insect pests of cabbage. Indian J. Entomol. 34: 123–129.
- Shelton A.M., Sances F.V., Hawley J., Tang J.D., Bourne M., Jungers D., Collins H.L., Farias J. 2000. Assessment of insecticide resistance after the outbreak of diamondback moth in California in 1997. J. Econ. Entomol. 93 (3): 931–936.
- Shelton A.M. 2001. Regional outbreaks of diamondback moth due to movement of contaminated plants and favourable climatic conditions. p. 96–101. In: Proc. IV Int. Workshop "Management of Diamondback Moth and other Crucifer Pests". Melbourne, 26–29 Nov. 2001.
- Sivapragasam A., Ito Y., Saito T. 1988. Population fluctuations of the diamondback moth, *Plutella xylostella* (L.) on cabbage in *Bacillus thuringiensis* sprayed and non sprayed plots and factors affecting within-generation survival of immature. Res. Pop. Ecol. 30: 329–342.
- Syed T.S., Abro G.H. 2003. Effect of *Brassica* vegetable hosts on biology and life table parameters of *P. xylostella* under laboratory conditions. Pak. J. Biol. Sci. 6 (22): 1891–1896.
- Talekar N.S., Lee S.T. 1985. Seasonality of insect pests of Chinese cabbage and common cabbage in Taiwan. Plant. Protect. Bull. 27: 47–52.
- Talekar N.S., Shelton A.M. 1993. Biology, ecology and management of the diamondback moth. Ann. Rev. Entomol. 38: 275–301.
- Thorsteinson A.J. 1953. The chemotactic responses that determine host specificity in an oligophagous insect [(*Plutella maculipennis* (Curt.)] (Lepidoptera). Can. J. Zool. 31 (1): 52–72.
- Tsunoda S. 1980. Eco-physiology of wild and cultivated forms in *Brassica* and allied genera. In: "*Brassica* Crops and Wild Allies: Biology and Breeding" (S. Tsunoda, K. Hinata, C. Gomez-Campo, eds.). Jap. Sci. Soc. Press, 354 pp.
- Xu J., Shelton A.M., Xianian C. 2001. Comparison of *Diadegma insulare* (Hymenoptera: Ichneumonidae) and *Microplitis plutellae* (Hymenoptera: Braconidae) as biological con-

- trol agents of *P. xylostella* (Lepidoptera: Plutellidae): field parasitism, insecticide, susceptibility, and host searching. J. Econ. Entomol. 94 (1): 14–20.
- Yamada H., Kawasaki K. 1983. The effect of temperature and humidity on the development, fecundity and multiplication of the diamondback moth, *P. xylostella* (L.). Jap. J. Appl. Entomol. Zool. 27: 17–21.

# **POLISH SUMMARY**

BADANIE SEZONOWE PO NASILENIU WYSTĘPOWANIA TANTNISIA KRZYŻOWIACZKA *PLUTELLA XYLOSTELLA* (LEPIDOPTERA: YPONOMEUTIDAE) W UPRWIE KALAFIORÓW

Badania nad sezonowym po nasileniu występowania tantnisia krzyżowiaczka Plutella xylostella prowadzono w latach 2004-2005 oraz 2005-2006. Dane z lustracji w trzech lokalizacjach okręgu Aligarh (Indie) wykazały, że początkowe zakażenie występowało wówczas, gdy farmerzy rozpoczynali przesadzanie siewek kalafiora. Gęstość P. xylostella wahała się od 0,90 do 2,38 oraz od 0,27 do 5,84 larw i poczwarek na roślinę, w pierwszym tygodniu lipca 2004 i 2005 roku. Tempo pasożytowania było dość niskie. Maksimum i minimum temperatury i wilgotności wynosiło odpowiednio od 24,15 do 32,91°C oraz od 68,60 do 91,3°C. Wzrost populacji obserwowano w II i IV tygodniu września. Wykazano, że Cotesia plutellae Kurdjumov był dominującym parazytoidem larw, podczas gdy Oomyzus sokolovskii Kurdjumov pasożytował na niewielu poczwarkach P. xylostella. Temperatura 34,77°C (p < 0,01) pobudzała populację tantnisia krzyżowiaczka także 8 września, 8 października 2004 roku oraz 26 stycznia 2005 roku. Opady deszczu negatywnie wpływały na populację tantnisia krzyżowiaczka w latach prowadzonych badań.