

JOURNAL OF WATER AND LAND DEVELOPMENT

e-ISSN 2083-4535



Polish Academy of Sciences (PAN) Institute of Technology and Life Sciences - National Research Institute (ITP - PIB)

JOURNAL OF WATER AND LAND DEVELOPMENT DOI: 10.24425/jwld.2024.149125 2024, No. 60 (I–III): 236–245

Microbiological treatment of post-industrial water: Example of efficient bioremediation of the heavily polluted Kalina pond, Poland

Katarzyna Starzec¹⁾ \square (**b**, Emilia Stańkowska²⁾ \square , Paulina Supel¹⁾ \square (**b**, Robert Mazur³⁾ \square (**b**, Piotr Surma²⁾ \square , Paweł Kaszycki^{*1)} \square (**b**)

¹⁾ University of Agriculture in Kraków, Faculty of Biotechnology and Horticulture, Department of Plant Biology and Biotechnology, al. Mickiewicza 21, 31-120 Kraków, Poland

²⁾ Remea Sp. z o. o., ul. Bonifraterska 17, 00-203 Warszawa, Poland

³⁾ AGH University of Science and Technology, Faculty of Mining Geodesy and Environmental Engineering, Department of Environmental Protection and Landscaping, al. Mickiewicza 30, 30-059 Kraków, Poland

* Corresponding author

RECEIVED 19.10.2023

ACCEPTED 29.02.2024

AVAILABLE ONLINE 29.03.2024

Abstract: The Kalina pond has been well known as a severely degraded area in the Silesia region, Poland. The environmental deterioration results from high contamination of water and bottom sediments with recalcitrant and toxic organic compounds, mainly phenol. The study was aimed at developing a bioremediation-based approach suitable for this type of polluted areas, involving microbiological treatment of water as a key and integral part of other necessary actions: mechanical interventions and the use of physical methods. During the initial biological treatment stage, autochthonous microorganisms were isolated from contaminated samples of water, soil and sediment, then subjected to strong selective pressure by incubation with the pollutants, and finally, cultivated to form a specialised microbial consortium consisting of five extremophilic bacterial strains. Consortium propagation and its biodegradation activity were optimised under variant conditions enabling bacteria to proliferate and to obtain high biomass density at large volumes allowing for the in situ application. After installing aeration systems in the pond, the consortium was surface-sprinkled to launch bioremediation and then both bacterial frequency and the contaminant level was systematically monitored. The complex remediation strategy proved efficient and was implemented on an industrial scale enabling successful remedial of the affected site. Treatment with the specifically targeted and adapted microbial consortium allowed for removal of most organic pollutants within a four-month season of 2022: the chemical oxygen demand (COD) value decreased by 72%, polyaromatic hydrocarbon (PAH) level by 97%, while the content of total phenols and other monoaromatic hydrocarbons (BTEX) dropped below the detection thresholds.

Keywords: autochthonous strains, bioremediation, landfill leachate, phenol, revitalisation, water treatment

INTRODUCTION

Extensive industrialisation, urbanisation and increasing population pressure are the main causes of severe environmental pollution involving devastation of the biosphere, lithosphere and landscape deterioration, atmosphere and especially hydrosphere contamination. Anthropogenic pollutants have a major impact on various aspects of the economy and life. Their accumulation in water can cause endocrine disruption and genotoxicity in fish, as well as acute toxicity to aquatic biota, particularly water cilia, algae, and daphnia (Vasilachi *et al.*, 2021). They can damage agriculture by reducing soil fertility and the nitrogen-fixing capacity of plants, as well as by depleting the soil of nutrients and accelerating erosion processes. The disturbed biological balance

of the soil can result in low crop yields or, in the case of severe contamination, can even render the land completely unsuitable for cultivation (Silva da *et al.*, 2020).

Environmental pollutants not only disturb the biological balance of wildlife, but also negatively affect human health (Singh *et al.*, 2020; Alori *et al.*, 2022). A wide range of organic chemicals such as polycyclic aromatic hydrocarbons (PAHs), pesticides or chlorinated derivatives have an ability to accumulate in human tissues (Jin *et al.*, 2017). Even small concentrations of such substances can cause cancer, pregnancy problems, neurobehavioural impairments and immunological or endocrine diseases (WHO, 2022). The hydrological ecosystem is the most damaged one from among all other areas of the biogeosphere. In Poland, poor water quality has been documented for 91.5% of rivers, 88.1% of lakes and 100% of transitional and coastal waters (Rączka, Skąpski and Tyc, 2021). These statistics support the urgent need for implementing water remediation and renewal actions.

The methods employed for neutralisation of contaminants can be divided into physico-chemical and biological ones (Kumar et al., 2022). Among the physical techniques of water reclamation, the most commonly used are: the mechanical removal of bottom sediments, filtration, artificial oxygenation of the bottom layers, and lake flushing. The main chemical methods include coagulation, flotation and inactivation of biogenic substances, especially phosphorus (Chmist and Hämmerling, 2016). Although the physical and chemical reclamation methods are relatively fast and efficient, they tend to be expensive, laborious and often exert a strong, unfavourable environmental impact (Aparicio et al., 2022). Nowadays, there is a growing understanding of the benefits that originate from the concerted use of both physical-chemical and biological approaches in the environmental clean-up projects. Such novel and advanced hybrid methods have recently been proposed, for example the combined use of sedimentation and biofiltration systems to reduce the discharge of pollutants into water bodies (Kupiec et al., 2022). Biological methods have been used increasingly due to high remediation potential of plants and microorganisms Bioprocesses can be carried out either directly at the site of contamination, i.e. in situ (on-site) or after removal and transport of polluted material to a specialised facility, i.e. ex situ (off-site). Phytoremediation uses green plants to remove toxins, heavy metals or other pollutant chemicals and is considered a valuable solution for reclamation of relatively less contaminated areas such as transition zones between terrestrial and aquatic ecosystems, wetlands, or pre-treated wastewaters (Wei et al., 2021). Bioremediation, in turn, can be defined as the process of transforming and degrading various contaminants into less toxic forms using microorganisms (Silva da et al., 2020). It is usually optimised by two alternative methods: biostimulation or bioaugmentation. Biostimulation involves promoting the growth and metabolic activity of autochthonous microorganisms in situ by adjusting bioprocess conditions or supplementing mineral nutrients, cometabolites, or other necessary substances. This results in a significant microbiota proliferation accompanied by enhanced spontaneous biodegradation processes. Bioaugmentation is used when indigenous bacteria are not present or they are unable to initiate bioremediation reactions. In such a case, properly-selected, allochthonous microorganisms must be inoculated into the reclamation site (Curiel-Alegre et al., 2022).

Bioremediation is regarded as particularly advantageous since it is cost-effective, highly efficient, and can be applied *in situ* with minimum risk of environmental interference (Bala *et al.*, 2022). However, aiming at the best possible performance of microorganisms, several limiting conditions must be considered prior to launching the process. Among the most prominent factors is the presence of toxic substances that can hamper microbiota growth and metabolic activity. Also, for certain compounds, low xenobiotic solubility, poor bioavailability or weak susceptibility to biodegradation may result in reduced bioremediation efficacy (Anekwe and Isa, 2023).

This article proves that for extremely contaminated sites, the most effective reclamation results can be achieved by employing mixed technologies that combine physical, chemical, and biological processes. The potential of bioremediation is explored and suggested as an efficient complementary treatment method for the highly polluted Kalina pond. The purpose of the study was to show the usefulness of such a complex remediation strategy, whose final stage was based on the application of unique, extremophilic, autochthonous bacteria isolated from polluted habitats.

MATERIALS AND METHODS

LOCATION OF THE RESEARCH OBJECT

The Kalina pond is located in the south of Poland, Silesian voivodeship, in Świętochłowice (50°16'47,4"N 18°55'39,5"E, Fig. 1). It is an anthropogenic, originally highly polluted reservoir of 5.3 ha, created before the First World War as a result of mining activities. The pond was fed by a now-defunct tributary of the Rawa River and by rainwater. There is also a waste disposal site adjacent to the eastern side of the reservoir, which was a source of influent pollution.



Fig. 1. Location map of the Kalina pond; source: own elaboration

MATERIALS

All analyses were conducted using the samples collected from the Kalina pond and the surrounding area: water, bottom sediments, and the polluted soils from the adjacent sites (Fig. 2). The consortium used for bioremediation consisted of indigenous bacteria isolated from the samples as described below.



Fig. 2. Kalina pond sampling locations for water and bottom sediments (blue dots = sites S1-S3), and soil (red dots = sites G1-G4); source: own elaboration

METHODS

Isolation of bacteria, development of a microbial consortium and molecular identification of the strains

The samples of water and sediments of the Kalina pond as well as the soil of the surrounding area were analysed for the occurrence of microorganisms. Nineteen strains were originally isolated and cultivated to obtain microbiologically pure cultures. Next, the strains were integrated by mixing the monocultures to form a microbial consortium. Further cultivation and propagation were carried out in media containing Kalina pond water admixed with bottom sediments, which served as a growth limiting agent and provided sublethal environment. Determination of microbial population was analysed with the Koch plating method with the standard microbial media (Kaszycki *et al.*, 2010).

After long-term incubation, the surviving strains of the consortium were isolated again and subjected to molecular proteomics identification with the Bruker Biotyper® analyzer, an automated next generation microbial identification system (Bruker Daltonics GmbH & Co. KG, Germany) performing the matrix-assisted laser desorption/ionisation time-of-flight mass spectrometry (MALDI TOF MS). The resultant proteomic data profiles were for each strain matched with a Bruker data base MBT IVD Library version K (release 2020). Microbial identification accuracy was evaluated with an identification factor (IF), calculated as a logarithmic score between 0 and 3 to quantify the similarity to appropriate reference spectra within database entries. Identity of particular strains was scored with the respective IF values and quantified into the following categories: highconfidence identification, for $IF \ge 2.0$; low-confidence identification, for IF ranging from 1.7 to 1.99, and lack of possibility to identify a microorganism, for IF < 1.7. All the matched microbial species of the study belonged to the first group and were referred to the NCBI (National Center for Biotechnology Information) taxonomy database. Finally, for each strain a specific NCBI taxonomy identification number (NCBI:txid no.) was assigned.

Optimisation of bacterial growth and biodegradation activity

Optimisation of the consortium cultivation parameters was carried out in a laboratory test applying microbial liquid cultures in 300 cm³ Erlenmeyer flasks rotary-shaken at 250 rpm, at the temperature of 24°C. The optimal oxygen concentration for bacterial growth was determined by adding 1.0% glucose to a consortium suspension diluted to a low microbial density of about $1.0 \cdot 10^4$ cfu-cm⁻³ (cfu = colony forming units). Five different aeration conditions were applied by using fine-bubble aeration micropumps: non-aerated, and 2.0, 4.0, 6.0, 8.0 mg O₂·dm⁻³. The dynamics of bacterial population was analysed at the beginning of the experiment and after 1, 3, 7 and 14 days. The effect of oxygen concentration on bioremediation of pollutants by the tested consortium was also analysed. A high-density consortium at $1.0 \cdot 10^8$ cfu-cm⁻³ was added to the contaminated leachate at a ratio of 1:100. The effect for samples aerated (8 mg O₂·dm⁻³) to the non-aerated ones (control) was compared. After two weeks, changes in concentrations of xenobiotic pollutants were determined.

In an attempt to accelerate and optimise the efficiency of bacterial biomass growth, the following ten carbon sources were tested: sucrose 0.1% w/v; 0.5% w/v, glucose 0.1% w/v, trehalose 0.5% w/v, the so-called, activator: acetic acid + glucose (3:1) 0.5% w/v (Xu et al., 2020), acetic acid + sucrose (3:1) 0.5% w/v, sodium acetate + sucrose (3:1) 0.5% w/v, sodium acetate 0.5% w/v, methanol 0.2% w/v, and sorbitol 0.5% w/v. Each of the listed substances was added directly to a highly diluted consortium (biomass density of 1.0.10² cfu·cm⁻³) inoculated to a leachate from the Kalina pond. The effect of temperature on the consortium bioremediation efficiency was evaluated by measuring changes in the COD parameter upon cultivation at five different thermal conditions: 6, 11, 24, 30 and 37°C. First, the consortium was centrifuged and the biomass resuspended as described above. Then, the samples were cultivated at the given temperatures for seven days.

Production of microbial biomass and application of the consortium *in situ*

The propagation of the consortium was carried out in three stages. Initially, on a laboratory scale, in flasks and fermenters up to 60 dm³, then on a semi-technical scale in plastic containers of a 1000 dm³ volume, and finally, in large reinforced-concrete tanks, where the temperature was controlled using energy produced with solar panels. The consortium was supplemented with sucrose (0.1% w/v), casein peptone (0.025% w/v), yeast extract (0.025% w/v) and mineral salt mixture (5 cm³ \cdot (100 cm³)⁻¹). Once a density of 10⁸ cfu·cm⁻³ was reached, the biomass of the consortium was transferred directly into the Kalina pond. The process was initiated in May 2022 and then repeated five times till October 2022. A volume of 150,000 dm³ of microbial suspension was introduced into the pond each month, giving a total volume of the inoculated bacterial consortium of 900,000 dm³. Once a month, a water sample was collected from the pond for the control of the bioremediation process.

Analyses of xenobiotic content

Chemical oxygen demand (COD) index and phenol concentrations were determined with an automated, spectrophotometric analytical module Hach-Lange (*Hach-Lange GmbH*, Germany) equipped with a Hach DR 5000 UV-Vis Spectrophotometer and a Dry LT200 Thermostat as a mineralisation unit, using the appropriate cuvette LCK tests and following the manufacturer's instructions. Aromatic hydrocarbon content (BTEX = benzene, toluene, ethylbenzene, xylenes, and PAHs = polyaromatic hydrocarbons) was analysed as a commissioned service in a certified laboratory of Eurofins Environment Testing Polska Sp. z o.o., using standardised methods: PN-ISO 11423-1:2002 (HS-GC-MS) for BTEX and PN-EN ISO 17993:2005 (LC-FLD) for PAHs.

Statistical analysis

The results were subjected to a statistical analysis using the ANOVA module of Statistica 13.5 (TIBCO Software Inc., Palo Alto, CA, USA). The significance of differences was assessed employing a Tukey HSD test at an assumed probability level of p < 0.05.

RESULTS

CHARACTERISTICS OF THE RESEARCH AREA

In the period between the two world wars, the Kalina pond was used for fishing, as a swimming pool and recreational facility. As regards the source of extreme water pollution, the Chemical Plant Hajduki Company, established in 1888 and serving as a hightemperature tar distillery, is blamed for generating toxic waste end discharging hazardous contaminants. The company was involved in the production of benzene naphthalene, anthracene, together with washing and impregnating oils. It was also the first factory in Poland extensively extracting and processing phenolic compounds. Until 1990, technological wastes and furnace slag were stored onto a heap adjacent to the Kalina pond. It is estimated that each year approximately 25,000 Mg of waste was deposited, including 13,000 Mg of lime sludge from the caustication of sodium carbonate and resin production, 6,000 Mg of paraffinic acids generated during the refining of benzene and naphthalene, and 5,000 Mg of waste from the cleaning machinery and tar tanks. The growing waste dump area covered 5.1 ha and was 23-25 m high. The compounds accumulated there, mainly phenols, continuously migrated as leachates and caused the resultant pollution of the Kalina pond waters (Tkaczyk, Pietrzak and Kołak, 2005).

As a consequence of industrial degradation, the waters of Kalina pond contained no dissolved oxygen. For this reason, as well as due to extreme toxicity caused by the presence of pollutants there was almost no biological life except for some indigenous bacteria. For a more detailed information on the affected area, hydrogeological profile of the pond and its acute ecotoxicity see Kaszycki *et al.* (2022). At the reservoir bottom, a 20–40 cm layer of a dense waste sediment was formed (Photo 1), in which hundreds to thousands mg·dm⁻³ of phenols were detected. The COD index for this sediment exceeded 10,000 mg O₂·dm⁻³ (Tkaczyk, Pietrzak and Kołak, 2005). Both in the water and in the air above and around Kalina pond, elevated concentrations of other persistent xenobiotics could be detected: xylene, benzene, naphthalene, toluene and a number of polycyclic aromatic hydrocarbons (PAHs) (Siwek, 2015).

Due to an increasing need for recovery of the devastated area, the complex remediation and revitalisation plan for the Kalina pond was launched and led by Municipality of Świętochłowice under the project POIS.02.05.00-00-0105/16 (Gmina Świętochłowice, 2017). A contract for the comprehensive cleanup of the basin was signed in 2020 between the city of Świętochłowice and REMEA Sp z.o.o., Warsaw, Poland, Menard



Photo 1. Highly polluted bottom sediments collected in 2020 from the Kalina pond before launching remediation actions (phot.: *P. Kaszycki*)

Polska Sp.z.o.o., Warsaw, Poland and Remea société par actions simplifiée à associé unique, Nanterre, France (REMEA and Menard, 2020). In the initial stages of the reclamation work, a sealed wall was built to screen against further leakage of pollutants from the neighbouring heap into the pond, an excess sediment was removed from the bottom with the refuller pumps and then diffuser aeration systems were installed at the bottom of the reservoir to provide the water with missing oxygen (Photo 2). Next, the removed sludges were neutralised with the thermal desorption technique. The subsequent remediation stages involved the *in situ* microbiological treatment of the pond waters and residual bottom sediments that still contained hazardous concentrations of phenolic and other hydrocarbon xenobiotics.



Photo 2. The Kalina pond – view on the reclaimed area with the visible effect of action of the installed aeration nozzle system (phot.: *K. Starzec*)

MICROBIAL CONSORTIUM DEVELOPMENT, CULTIVATION OPTIMISATION AND BIODEGRADATION ACTIVITY TESTING

The bacterial biocenosis formed by all the nineteen initially isolated strains was subjected to a long-term strong selective pressure caused by incubation with sublethal concentrations of toxic xenobiotics occurring in Kalina waters and sediments. Under such conditions only extremophilic microorganisms survived and finally five strains were identified in the stabilised consortium, that is *Bacillus clausii* RK1, *Bacillus pumilus* RK2, *Oceanobacillus profundus* RK3, *Arthrobacter grandavensis* RK4 and *Bacillus fordii* RK5. Prior to the use of the consortium for application *in situ*, it was necessary to obtain a sanitary/hygienic certificate allowing for save environmental applications. A unique certificate for the consortium named "REMEA-K1" was released by a competent institution, the National Institute of Public Health – National Research Institute (PZH, Poland) (Atest Higieniczny, 2021).

Interestingly, the consortium was tolerant to the tested wide range of oxygen supplied to the medium and no significant effect of aeration on bacterial proliferation was observed. In the case of non-aerated culture, after two weeks, a considerably high degradation potential was observed: removal of 40% of phenols applied at initial concentration of 500 mg·dm⁻³, 90% of PAHs with an initial concentration of 9 $\text{mg}{\cdot}\text{dm}^{-3}$ and 19% decrease of COD with a starting level at 5,000 mg $O_2 \cdot dm^{-3}$ were achieved. Such an activity was most probably due to the fact that at least some of the constituent strain isolates were derived from the bottom sediments, i.e. anaerobic environment, and therefore it might be expected that low oxygen concentration was not a limiting factor for microbial metabolism. On the other hand, in the presence of 8 mg·dm⁻³ oxygen, a significant increase in bioremediation efficiency was documented, reaching, respectively, 100, 98 and 43% (Fig. 3).

In search for the optimal carbon source for stimulation of biomass growth, in most of the tested variants bacterial population reached 10^7 – 10^8 cfu·cm⁻³ after one day of cultivation (Fig. 4). For the cases of sodium acetate and trehalose a hampered growth was recorded at the first stage of culture. In turn, a lower biomass yield (approx. 10^6 cfu·cm⁻³ reached after seven days) was shown upon supplementation of the "activator", i.e. acetic acid

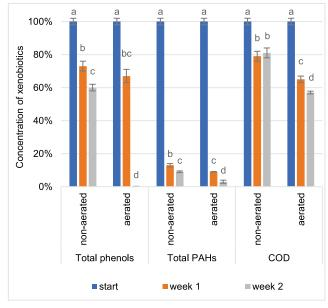


Fig. 3. Concentration of organic pollutants (phenols, PAHs and COD) remaining after 2-week biodegradation with a microbial consortium; different letters indicate significant statistical differences at p < 0.05; the analysis was performed separately for each class of compounds. The aerated samples contained 8 mg·dm⁻³ of oxygen; source: own study

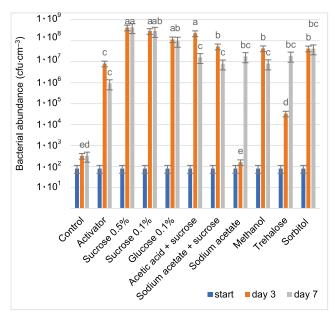


Fig. 4. Bacterial biomass growth upon 7-day cultivation as depended on supplementation with variant carbon sources; different letters indicate significant statistical differences at p < 0.05; source: own study

+ glucose (3:1) 0.5% w/v. At the same time no biomass growth was observed in the control sample, not admixed with any additional carbon supplement. This is an important finding since bacteria were incubated in the medium containing high load of organic matter present in the Kalina pond water (the COD value was about 900 mg O_2 ·dm⁻³). Finally, sucrose proved to be the most efficient carbon source, causing intense growth of the culture whose biomass density exceeded 10⁸ cfu·cm⁻³.

As regards the temperature optimum of bioremediation process, statistically significant decrease of COD after 7-day incubation was observed only at 24°C (data not shown). Such a result strongly suggests that biological treatment of water with the microbial consortium consisting of environmental mesophilic strains should be carried out during summer. This is because Poland is located in a moderate climate zone and the most favourable temperature of water, higher than 15°C and reaching about 25°C is maintained in the period between spring and early autumn.

IN SITU BIOREMEDIATION OF THE KALINA POND

Since the laboratory tests proved that bioremediation was the most efficient in the presence of oxygen, an active water aeration system (see: Photo 2) was applied for stimulation of biological removal of xenobiotics. In May 2022, after reaching the level of 1 mg·dm⁻³ of dissolved oxygen, at average daily temperatures exceeding 15°C, the pre-grown consortium was first applied to launch the bioprocess. The manner of the surface-sprinkling of the consortium employing fire-brigades is shown in Photo 3. The pond was then systematically bioaugmented monthly for the next five months as described earlier.

After the first application of the consortium, bacterial abundance analysis in the Kalina pond waters revealed microorganism frequency of $2 \cdot 10^5$ cfu·cm⁻³. Then, bacterial population density gradually increased by 10-fold, together with the oxygen level tending to rise up to 5 mg·dm⁻³. The highest degradation



Photo 3. Application of the microbial consortium to the Kalina pond with the use of high-performance pumps (phot.: E. Stańkowska, P. Surma)

rate of contaminants was observed between late July and early August 2022, which probably correlated with the higher (optimal) water temperature in the Kalina pond. For phenol and its derivatives, relatively rapid removal kinetics were observed: starting with the initial level of total phenols at 165 mg·dm⁻³, a 61% degradation yield was achieved within the first month (till June) and 88% removal rate till July 2022. Later, this group of pollutants was below detection thresholds. Biodegradation efficiency of the microbial consortium is presented graphically in Figures 5-7 which show the decrease of the COD parameter, removal of BTEX and PAHs, respectively. For the case of COD, representing the total of organic pollutants, within the first four months after consortium application a 72% removal yield was achieved, and the final analysis carried out in February 2023 revealed an 86% decrease of this parameter (Fig. 5). The content of BTEX monoaromatics dropped to the values below the threshold of quantification (<6 µg·dm⁻³) already in August 2022 (Fig. 6) whereas the PAH concentration decreased by more than 97% compared to the initial level (Fig. 7). Table 1 presents selected water quality parameters as determined before the biotreatment stage and after microbiological remediation.

Regardless of the attempt to effectively remove the pollutant load, the main objective of the Kalina pond remediation project was to restore biological life in the reservoir. Following the completion of microbiological treatment, the studies showed gradual increase in biodiversity. Upon biodegradation of the

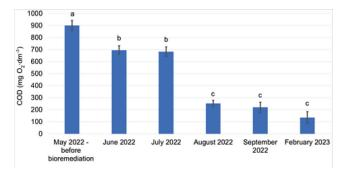


Fig. 5. Changes of the chemical oxygen demand (COD) of the Kalina pond water as observed during bioremediation process with the microbial consortium; different letters indicate significant statistical differences at p < 0.05; source: own study

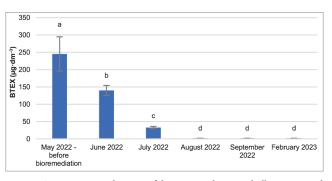


Fig. 6. Concentration changes of benzene, toluene, ethylbenzene, and xylenes (BTEX) in the Kalina pond during bioremediation process; different letters indicate significant statistical differences at p < 0.05; source: own study

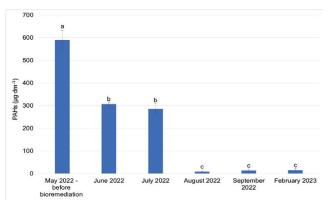


Fig. 7. Concentration changes of polyaromatic hydrocarbons (PAHs) in the Kalina pond during bioremediation process; different letters indicate significant statistical differences at p < 0.05; source: own study

Table 1. Kalina pond water quality parameters

		Value	
Parameter	Unit	before bioremediation (May 2022)	after bioremediation (February 2023)
Oxygen content	mg∙dm ⁻³	0.0	2.5
Redox potential	mV	-200	+140
Conductivity	$\mu S \cdot cm^{-1}$	3050	2350
COD	mg∙dm ⁻³	900	120
TOC	mg∙dm ⁻³	240	64
Phenol	mg∙dm ⁻³	165	nd
PAHs	µg∙dm ⁻³	590	nd
BTEX	µg∙dm ⁻³	245	16
pН	_	7.77	7.90

Explanations: COD = chemical oxygen demand, TOC = total organic carbon, PAHs = polyaromatic hydrocarbons, BTEX = benzene, toluene, ethylbenzene, xylenes, nd = non-detectable. Source: own study.

nuisance compounds, the specialised bacteria of the applied microbial consortium died off and then the reduced toxicity enabled water repopulation with numerous species of environmental microbes as well as the higher organisms. Various bacteria and microscopic fungi emerged as well as protozoans including slipper and sedentary or free-swimming periphytes. Facilitated growth of algae led to a pronounced development of the green algae belonging to the phylum *Charophyta*. Also, a high population of *Daphnia* was observed together with some initial amphibians such as toads as well as beetles like the yellow-bellied swimmer. The pond became a habitat for waterfowl, and finally, it was artificially stocked with fish (two hundred carp).

DISCUSSION

The present work shows the applicability of the combined, sequential use of mechanical and physical operations followed by microbiological remediation in reclamation and revitalisation of polluted surface waters. The study concerned the case of anthropogenically-degraded Kalina pond, where the final stage of environmental rehabilitation involved biological treatment with the selected bacterial strains. These microorganisms were applied in situ as a synergistically acting consortium and they proved highly effective in terms of biodegradation of recalcitrant and toxic pollutants. The results demonstrate a complete, successful and fully industrial-scale biotechnological clean-up project that enabled elimination of such hazardous chemicals as phenols, BTEX and PAHs. A high-yield removal of these xenobiotics was achieved within a relatively short time compared to other remediation projects. Note that biodegradation of the mentioned compounds is difficult because of their toxic effect on the organisms, which limits any possible biostimulation actions on the natural microbiota. In such a case, the use of highlyspecialised consortia applied as a dense pre-grown biomass to inoculate the polluted site seems to be the only possible solution. This type of bioremediation is called bioaugmentation (Muter, 2023). The use of indigenous microorganisms adapted to the specific environmental conditions, especially the presence of contaminants, is a very beneficial approach. The autochthonous strains usually reveal high tolerance to the particular set of xenobiotics and very often have the ability to actively biotransform or degrade these compounds (Kaszycki et al., 2010; Tiku et al., 2010; Supel, Petryszak and Kaszycki, 2013; Li et al., 2020; Kaszycki et al., 2022).

Optimisation of the bioprocess parameters is usually carried out in model systems, after which bioremediation tests can be scaled up to the semi-technical stage to ensure satisfactory results under environmental working conditions (Kaszycki et al., 2010). Therefore, for the Kalina pond leachates, preliminary parameter optimisation needed to be carried out prior to the water clean-up in situ and it is described in an earlier work of Kaszycki et al. (2022). In this study, optimal process conditions were established upon in vitro testing of the microbial biomass growth and bioremediation potential. As regards the temperature optimum, the best biodegradation results were observed at 24°C. This can be explained by the fact that all the bacterial strains were obtained from environmental habitats and they preferred moderate temperatures for efficient growth and metabolism. Based on the literature data it is known that at low temperatures, the solubility of organic compounds in water and thus their availability is usually reduced, which results in a delayed start of biodegradation reactions and poor xenobiotic removal rate (Bher et al., 2020). Under such conditions, the fluidity and permeability of the microbial cell membrane are lowered as well, thus leading to a reduced uptake of nutrients and contaminants. For the reasons

given above a decreased temperature is considered to slow down the degradation of pollutants; however, it does not stop this process entirely (Yadav et al., 2012). Microbial metabolism accelerates along with increasing environmental temperature up to the optimal value at which the cell growth rate reaches its maximum. Higher temperatures are associated with greater enzymatic activities and faster biotransformation kinetics; however, the temperature optima are species-specific. It was shown that the rate of hydrocarbon degradation could double or even triple as the temperature increased by 10°C, provided that the other conditions were also optimal (Yadav, Shrestha and Hassanizadeh, 2012). Most hydrocarbon-degrading microorganisms are mesophilic and they proliferate best at moderate temperatures, that is within the range of 20-35°C. It is therefore assumed that the most efficient bioremediation process occurs at temperature of 20-30°C (Adedeji et al., 2020; Bhandari et al., 2021). For temperature exceeding the threshold values, proteins, enzymes and nucleic acids become denatured and inactive, which leads to inhibition of biodegradation as observed by Yadav, Shrestha and Hassanizadeh (2012) and Mahgoub et al. (2023). These authors also noted that for lower temperatures, i.e. below 10°C, xenobiotic transformations slowed considerably. Moreover, based on the laboratory and field studies, they concluded that the efficiency of biodegradation process depended on the temperature more strongly than on the changes in microbial populations. For the case of phenol, the highest degradation rates were achieved for Serratia sp. at 30°C (Aisami et al., 2020), Klebsiella oxytoca at 37°C (Mahgoub et al., 2023), and Pseudomonas aeruginosa KBM13 at 40°C (Ghaima, Rahal and Mohamed, 2017).

As for testing the influence of bacterial culture aeration on the performance of the microbial consortium, the results of this work showed that the presence of oxygen in the medium had no significant effect on biomass growth, while it considerably accelerated degradation of contaminants. It is well known that oxygen serves as the most favourable final electron acceptor in the cellular metabolism and therefore, its presence may be crucial to obtain satisfactory results in biotransformation and biodegradation of xenobiotics (Supel, Petryszak and Kaszycki, 2013; Kaszycki et al., 2022). The last aspect of bioremediation optimisation was to determine the most suitable carbon source for propagation of bacterial biocenosis applied for treatment of the Kalina pond. The fastest biomass growth was achieved using sucrose. It should be mentioned here that many other studies point to glucose rather, as the carbon source best absorbed by bacteria, easily integrated into the basic metabolic pathways and biotransformed into other metabolites (for examples see: Kiefer, Heinzle and Wittmann (2002) and Molina-Ramírez et al. (2017)). For the case of sucrose (a disaccharide) metabolism, a slightly higher amount of energy input as well as the presence of invertase is necessary; however, this growth substrate is cheaper and easier to obtain commercially than glucose.

The problem of surface water remediation has recently attracted much interest due to the growing pressure for recovery of environmentally devastated areas. In Poland, several ponds and lakes have been subjected to reclamation and/or revitalisation. Among these, eutrophic reservoirs were the most common types of water bodies in need of restoration. So far, effective removal or inactivation of biogenic nutrients employing biological or combined physicochemical/biological methods was described, among others, for the lakes: Maltańskie, Uzarzewskie, Swarzędzkie, Rusałka (Dondajewska *et al.*, 2020), as well as for the Kamienna Góra dam reservoir (Mazur and Sitarek, 2020), and the Słoneczko reservoir (Mazurkiewicz *et al.*, 2020). Recently, Kupiec *et al.* (2022) have described an innovative large-scale, sedimentation/biofiltration system employing specialised microorganisms to limit the inflow of pollutants, especially biogenic nutrients, into the Jelonek Lake of the Gniezno Lake District. In turn, for several other lakes, e.g. Pruszków, Muchawka, Starachowice or Oleśnica, the use of microbial consortia enabled reduction of the amount of bottom sediment matter and led to improvement of the overall water condition by refining the oxygen profile or reducing turbidity (Mazur, Jakubiak and Santos, 2023).

However, the available literature data on industrial-scale remediation projects of waters severely polluted with toxic organic substances is scarce. Most of the reports focus either on laboratory model bioremediation testing or on obtaining robust microorganism isolates and elucidation of biodegradation mechanisms of particular xenobiotics. There are several papers dealing with the issue of contamination and toxicity of the Kalina pond. In a series of thorough studies by Michalska et al., the Kalina pond leachates were shown to strongly negatively affect the consortial structure, physiology and activity of activated sludge microorganisms upon discharge to the nearby wastewater treatment plant. These effluents also dramatically reduced the operating parameters of the laboratory-scale sequencing batch reactor (Michalska et al., 2019). The activated sludge performance could be improved by bioaugmentation with the strains showing high tolerance and biodegradation activity towards phenol compounds (Michalska et al., 2020b). The addition of two environmental isolates (yet not obtained from the Kalina pond waters): Pseudomonas putida OR45a and P. putida KB3 to the activated sludge could diminish the toxic effects of the Kalina pond leachate. This was evidenced by a reduction in the biomass stress factor, improvement of phenol degradation efficiency, and a decrease in COD (Michalska et al., 2020a). Zamorska and Kiełb-Sotkiewicz (2021) investigated the potential of commercially available microbial consortia, called "biopreparations", in treating waters from the Kalina pond, but only on a laboratory scale. They achieved a total organic carbon (TOC) reduction by 68% within two weeks. In turn, Noszczyńska et al. (2021) were able to isolate the strain Acinetobacter sp. K1MN from the Kalina pond leachate. The strain proved to be an efficient bisphenol A degrader in model solutions.

In the studies of efficient phenol biodegraders, Mishra and Kumar (2017) conducted experiments on a strain of Pseudomonas putida MTTC 1194 and achieved degradation rate of 1000 ppm phenols within 162 h and 500 ppm of catechol in 94 h. Sarwade and Gawai (2014) tested biodegradation of phenols using a strain of Bacillus badius D1. After 48 h of bacterial culture in the presence of a xenobiotic at an initial concentration of 1500 ppm, the strain degraded 85% of the phenolic pollutants. Wang et al. (2007) used immobilised Acinetobacter sp. cells which neutralised more than 99% of phenols at initial concentration of 500 ppm and survived in the presence of phenols at the level of 1100 ppm. Mei et al. (2019) used a pH-tolerant strain of Cobetia sp. SASS1. With an initial phenolic concentration of 1500 mg·dm⁻³ and a COD of 2239 mg $O_2 \cdot dm^{-3}$, the authors achieved complete degradation of phenols and a decrease in the COD parameter to a value of 181.6 mg O₂·dm⁻³. Panigrahy, Barik and Sahoo (2020) studied bioremediation of phenolic contaminants by *Pseudomonas citronellolis* NS1 isolated from coke oven wastewater. The wastewater used in testing contained 1045 mg·dm⁻³ of phenols and its COD value was 3600 mg O_2 ·dm⁻³. The resultant decrease in COD was 95.5%, and the degradation of phenols was almost complete within 90 h of running the culture. Poi *et al.* (2017) used a consortium for bioremediation of phenolic pollutants consisting of 22 bacterial strains, of which 12 belonged to the *Bacillus* genus, 5 to *Pseudomonas*, 3 to *Acinetobacter*, and individual ones to *Alcaligenes, Brevibacillus* and *Arthrobacter*. Over a period of 104 days, they obtained a decrease in phenolic content from an initial concentration of 407 mg·dm⁻³ to concentrations below the detection threshold while the COD parameter decreased by 77% from 11,503 to 2,630 mg O_2 ·dm⁻³.

It is to note here that the polluted water from the Kalina reservoir treated in the presented study contained, apart from phenolics, numerous other contaminants of different chemical structure and environmental hazard. Still, the applied reclamation approach proved efficient and the treatment with the unique microbial consortium consisting of bacterial autochthons enabled successful remedial of large volumes of water in the anthropogenically degraded basin. Within four months of active remediation, most of organic pollutants were removed thus bringing the possibility of full environmental recovery and revitalisation of the Kalina pond.

CONCLUSIONS

The complex remediation strategy based on the subsequent use of physical-chemical methods and followed by microbiological treatment was shown to enable successful revitalisation of the post-industrial Kalina pond, extremely polluted with toxic organic compounds, especially phenols as well as other monoand polyaromatic hydrocarbons. A large-scale in situ application of a unique microbial consortium enabled efficient and fast biodegradation of xenobiotics. The consortium consisted of five specialised autochthonous strains capable of biochemical transformation of the contaminants. These extremophilic bacteria were isolated from the samples collected at the area of the pond and then cultured under selective conditions in the presence of pollutants. Active bioremediation led to the reduced ecotoxicity which, in turn, allowed for restoration of biological life and considerable increase in biodiversity. The described biotechnological approach remains in line with the current trends in surface water reclamation projects and can be proposed as a feasible and cost-effective solution for rehabilitation of other anthropogenically-degraded reservoirs.

FUNDING

The work financially supported by the National Fund for Environmental Protection and Water Management, Project POIS.02.05.00-00-0105/16.

CONFLICT OF INTERESTS

The authors declare no conflict of interests.

REFERENCES

- Adedeji, J.A. *et al.* (2022) "Microbial bioremediation and biodegradation of petroleum products – A mini review," *Applied Sciences*, 12(23), 12212. Available at: https://doi.org/10.3390/app1223 12212.
- Aisami, A. et al. (2020) "Effect of temperature and pH on phenol biodegradation by a newly identified Serratia sp. AQ5-03," Open Journal of Bioscience Research, 1(1), pp. 28–43. Available at: https://doi.org/10.52417/ojbr.v1i1.57.
- Alori, E.T. et al. (2022) "Bioremediation techniques as affected by limiting factors in soil environment," Frontiers in Soil Science, 2, 937186. Available at: https://doi.org/10.3389/fsoil.2022.937186.
- Anekwe, I.M.S. and Isa, Y.M. (2023) "Bioremediation of acid mine drainage – Review," *Alexandria Engineering Journal*, 65, pp. 1047–1075. Available at: https://doi.org/10.1016/j.aej. 2022.09.053.
- Aparicio, J.D. et al. (2022) "The current approach to soil remediation: A review of physicochemical and biological technologies, and the potential of their strategic combination," *Journal of Environmental Chemical Engineering*, 10(2), 107141. Available at: https:// doi.org/10.1016/j.jece.2022.107141.
- Atest Higieniczny B-BK-60213-0341/21 "Biopreparat REMEA-K1"
 [Hygienic certificate B-BK-60213-0341/21 "Biopreparat RE-MEA-K1"]. Warszawa: Narodowy Instytut Zdrowia Publicznego – Państwowy Zakład Higieny (PZH) – Państwowy Instytut Badawczy, May 19, 2021.
- Bala, S. et al. (2022) "Recent strategies for bioremediation of emerging pollutants: A review for a green and sustainable environment," *Toxics*, 10(8), p. 484. Available at: https://doi.org/10.3390/ toxics10080484.
- Bhandari, S. et al. (2021) "Microbial enzymes used in bioremediation," Journal of Chemistry, 8849512. Available at: https://doi.org/ 10.1155/2021/8849512.
- Bher, A. et al. (2022) "Biodegradation of biodegradable polymers in mesophilic aerobic environments," *International Journal of Molecular Sciences*, 23(20), 12165. Available at: https://doi.org/ 10.3390/ijms232012165.
- Chmist, J. and Hämmerling, M. (2016) "Wybór najskuteczniejszej metody rekultywacji zbiorników wodnych z wykorzystaniem metody AHP [Selecting the most effective method of recultivation of water reservoirs using the AHP method]," Acta Scientiarum Polonorum. Formatio Circumiectus, 15(2), pp. 27– 39. Available at: https://doi.org/10.15576/ASP.FC/2016.15.2.27.
- Curiel-Alegre, S. et al. (2022) "Evaluation of biostimulation, bioaugmentation, and organic amendments application on the bioremediation of recalcitrant hydrocarbons of soil," *Chemosphere*, 307, 135638. Available at: https://doi.org/10.1016/j.chemosphere.2022.135638.
- Dondajewska, R. et al. (2020) "Hypertrophic lakes and the results of their restoration in Western Poland," in E. Korzeniewska and M. Harnisz (eds.) Polish river basins and lakes – Part II. The Handbook of Environmental, 87. Cham: Springer, pp. 373–399. Available at: https://doi.org/10.1007/978-3-030-12139-6_17.
- Ghaima, K., Rahal, B.S. and Mohamed, M.M. (2017) "Biodegradation of phenol by *Pseudomonas aeruginosa* isolated from soil contaminated with diesel fuel," *Bioscience Research*, 14, pp. 713–720.
- Gmina Świętochłowice (2020) Projekt POIS.02.05.00-00-0105/16 "Poprawa, jakość środowiska miejskiego Gminy Świętochłowice – remediacja terenów zdegradowanych i zanieczyszczonych w rejonie stawu Kalina wraz z przywróceniem jego biologicznej aktywności" w ramach Programu Operacyjnego Infrastruktura

i Środowisko 2014–2020, oś priorytetowa II Ochrona środowiska, w tym adaptacja do zmian klimatu, działanie 2.5: Poprawa jakości środowiska miejskiego. [Project POIS.02.05.00-00-0105/16 "Improvement, quality of the urban environment of the Municipality of Świętochłowice – remediation of degraded and polluted areas in the area of the Kalina pond together with restoration of its biological activity" under the Operational Programme Infrastructure and Environment 2014–2020, priority axis II Environmental protection, including adaptation to climate change, action 2.5: Improvement of the quality of the urban environment].

- Jin, Y. et al. (2017) "Effects of environmental pollutants on gut microbiota," Environmental Pollution, 222, pp. 1–9. Available at: https://doi.org/10.1016/j.envpol.2016.11.045.
- Kaszycki, P. et al. (2010) "Aerobic process for in situ bioremediation of petroleum-derived contamination of soil: A field study based on laboratory microcosm tests," Ecological Chemistry and Engineering. A, 17(4-5), pp. 405–414. Available at: http://yadda.icm.edu. pl/baztech/element/bwmeta1.element.baztech-article-BPG8-0044-0006 (Accessed: March 01, 2024).
- Kaszycki, P. et al. (2022) "Bioremediacja wód zanieczyszczonych fenolami i wielopierścieniowymi węglowodorami aromatycznym z wykorzystaniem specjalistycznego konsorcjum autochtonicznych drobnoustrojów [Bioremediation of waters contaminated with phenols and polycyclic aromatic hydrocarbons with a specialized consortium of autochthonous microorganisms]," in M. Głodniok (ed.) Innowacyjna zielona gospodarka [An innovative green economy]. Katowice: Główny Instytut Górnictwa, pp. 21–37.
- Kiefer, P., Heinzle, E. and Wittmann, C. (2002) "Influence of glucose, fructose and sucrose as carbon sources on kinetics and stoichiometry of lysine production by *Corynebacterium glutamicum*," *Journal of Industrial Microbiology and Biotechnology*, 28, pp. 338–343. Available at: https://doi.org/10.1038/sj/jim/7000252.
- Kumar, L. et al. (2022) "Remediation of petrorefinery wastewater contaminants: A review on physicochemical and bioremediation strategies," Process Safety and Environmental Protection, 159, pp. 362–375. Available at: https://doi.org/10.1016/j.psep. 2022.01.009.
- Kupiec, J. et al. (2022) "Evaluation of the effectiveness of the SED-BIO system in reducing the inflow of selected physical, chemical and biological pollutants to a lake," Water, 14(2), 239. Available at: https://doi.org/10.3390/w14020239.
- Li, J. *et al.* (2020) "Autochthonous bioaugmentation with non-direct degraders: A new strategy to enhance wastewater bioremediation performance," *Environment International*, 136, 105473. Available at: https://doi.org/10.1016/j.envint.2020.105473.
- Mahgoub, S.A. et al. (2023) "Characterization and biodegradation of phenol by Pseudomonas aeruginosa and Klebsiella variicola strains isolated from sewage sludge and their effect on soybean seeds germination," Molecules, 28(3), 1203. Available at: https:// doi.org/10.3390/molecules28031203.
- Mazur, R., Jakubiak, M. and Santos, L. (2023) "Environmental factors affecting the efficiency of water reservoir restoration using microbiological biotechnology," *Sustainability*, 16(1), 266. Available at: https://doi.org/10.3390/su16010266.
- Mazur, R. and Sitarek, M. (2020) "Microbiological bioremediation of the Kamienna Góra dam reservoir," Acta Scientiarum Polonorum Formatio Circumiectus, 19(1), pp. 47–59. Available at: https://doi. org/10.15576/asp.fc/2020.19.1.47.
- Mazurkiewicz, J. et al. (2020) "The process of microbiological remediation of the polluted Słoneczko Reservoir in Poland: For reduction of water pollution and nutrients management," Water, 12(11), 3002. Available at: https://doi.org/10.3390/w12113002.

- Mei, R. et al. (2019) "Characterization of a pH-tolerant strain Cobetia sp. SASS1 and its phenol degradation performance under salinity condition," Frontiers in Microbiology, 10, 2034. Available at: https://doi.org/10.3389/fmicb.2019.02034.
- Michalska, J. *et al.* (2019) "Impact of the biological cotreatment of the Kalina pond leachate on laboratory sequencing batch reactor operation and activated sludge quality," *Water*, 11(8), 1539. Available at: https://doi.org/10.3390/w11081539.
- Michalska, J. *et al.* (2020a) "Analysis of the bioaugmentation potential of *Pseudomonas putida* OR45a and *Pseudomonas putida* KB3 in the sequencing batch reactors fed with the phenolic landfill leachate," *Water*, 12(3), 906. Available at: https://doi.org/10.3390/ w12030906.
- Michalska, J. *et al.* (2020b) "Selecting bacteria candidates for the bioaugmentation of activated sludge to improve the aerobic treatment of landfill leachate," *Water*, 12(1), 140. Available at: https://doi.org/10.3390/w12010140.
- Mishra, V.K. and Kumar, N. (2017) "Microbial degradation of phenol: A review," Journal of Water Pollution & Purification Research, 4(1), pp. 17–22. Available at: https://doi.org/10.37591/jowppr. v4i1.465.
- Molina-Ramírez, C. et al. (2017) "Effect of different carbon sources on bacterial nanocellulose production and structure using the low pH resistant strain Komagataeibacter medellinensis," Materials, 10(6), 639. Available at: https://doi.org/10.3390/ma10060639.
- Muter, O. (2023) "Current trends in bioaugmentation tools for bioremediation: A critical review of advances and knowledge gaps," *Microorganisms*, 11(3), 710. Available at: https://doi.org/ 10.3390/microorganisms11030710.
- Noszczyńska, M. et al. (2020) "A comprehensive study on bisphenol. A degradation by newly isolated strains *Acinetobacter* sp. K1MN and *Pseudomonas* sp. BG12," *Biodegradation*, 32(1), pp. 1–15. Available at: https://doi.org/10.1007/s10532-020-09919-6.
- Panigrahy, N., Barik, M.R. and Sahoo, N.K. (2020) "Kinetics of phenol biodegradation by an indigenous *Pseudomonas citronellolis* NS1 isolated from coke oven wastewater," *Journal of Hazardous, Toxic, and Radioactive Waste*, 24(3). Available at: https://doi.org/ 10.1061/(asce)hz.2153-5515.0000502.
- PN-EN ISO 17993:2005. Jakość wody. Oznaczanie 15 wielopierścieniowych węglowodorów aromatycznych (WWA) w wodzie metodą HPLC z detekcją fluorescencyjną po ekstrakcji ciecz-ciecz [Water quality. Determination of 15 polycyclic aromatic hydrocarbons (PAHs) in water by HPLC with fluorescence detection after liquidliquid extraction]. Warszawa: Polski Komitet Normalizacyjny.
- PN-ISO 11423-1:2002. Jakość wody. Oznaczanie benzenu i niektórych pochodnych. Część 1: Metoda analizy fazy nadpowierzchniowej z zastosowaniem chromatografii gazowej [Water quality. Determination of benzene and some derivatives. Part 1: The method of headspace analysis with the use of gas chromatography]. Warszawa: Polski Komitet Normalizacyjny.
- Poi, G. et al. (2017) "Bioremediation of phenol-contaminated industrial wastewater using a bacterial consortium – from laboratory to field," Water Air and Soil Pollution, 228, 89. Available at: https:// doi.org/10.1007/s11270-017-3273-0.
- Rączka, J., Skąpski, K. and Tyc, T. (2021) Zasoby wodne w Polsce ochrona i wykorzystanie [Water resources in Poland – protection and use. Warszawa: Fundacja Przyjazny Kraj. Available at: http:// przyjaznykraj.pl/wp-content/uploads/2021/06/Fundacja_Przyjazny_Kraj_Raport_Zasoby-wodne-w-Polsce_29062021.pdf (Accessed: May 05, 2023).
- REMEA and Menard (2020) Remediation of the Kalina pond, Poland. Available at: https://www.remea-group.com/en/focus/remediation-kalina-pond-poland/ (Accessed: October 05, 2023).

- Sarwade, V. and Gawai, K.R. (2014) "Biodegradation of benzidine by alkaliphilic strain *Bacillus badius* D," *IOSR Journal of Environmental Science, Toxicology and Food Technology*, 8(11), pp. 73– 78. Available at: https://doi.org/10.9790/2402-081137380.
- Silva da, I.G.S. *et al.* (2020) "Soil bioremediation: Overview of technologies and trends," *Energies* 13, pp. 4664–4689. Available at: https://doi.org/10.3390/en13184664.
- Singh, P. et al. (2020) "Bioremediation: A sustainable approach for management of environmental contaminants," in P. Singh, A. Kumar and A. Borthakur (eds.) Abatement of Environmental Pollutants, pp. 1–23. Available at: https://doi.org/10.1016/b978-0-12-818095-2.00001-1.
- Siwek, A. (2015) Sprawozdanie z badań powietrza w rejonie stawu Kalina w Świętochłowicach, część I. nr 1097/UMŚ/15 [Report on air examination in the area of the Kalina pond in Świętochłowice, part I. No. 1097/UMŚ/15]. Katowice: Laboratorium Badań Środowiskowych.
- Supel, P., Petryszak, P. and Kaszycki, P. (2013) "Bioremediacja gleby zanieczyszczonej ksenobiotykami z wykorzystaniem autochtonicznych drobnoustrojów glebowych: 2. Przykłady i perspektywy zastosowań [Bioremediation of soil contaminated with xenobiotics with the use of autochthonous soil microorganisms.
 2. Examples and prospects for applications]," *EPISTEME: Czasopismo Naukowo-Kulturalne*, 20(1), pp. 201–218. Available at: https://repo.ur.krakow.pl/info/article/URce3d46fe6cc34ee 5a6ffce21821761d9/ (Accessed: March 01, 2024).
- Tiku, D.K. *et al.* (2010) "Holistic bioremediation of pulp mill effluents using autochthonous bacteria," *International Biodeterioration & Biodegradation*, 64(3), pp. 173–183. Available at: https://doi.org/ 10.1016/j.ibiod.2010.01.001.
- Tkaczyk, A.M., Pietrzak, M. and Kołak, G. (2005) "Case of the environment reclamation in the region of Kalina pond in Świętochłowice," *Polish Geological Institute Special Papers*, 17, pp. 77–83. Available at: http://yadda.icm.edu.pl/baztech/element/ bwmeta1.element.baztech-article-BUS6-0021-0051 (Accessed: March 01, 2024).
- Vasilachi, I.C. *et al.* (2021) "Occurrence and fate of emerging pollutants in water, environment and options for their removal," *Water*, 13, 181. Available at: https://doi.org/10.3390/w13020181.
- Wang, Y. et al. (2007) "Biodegradation of phenol by free and immobilized Acinetobacter sp. strain PD12," Journal of Environmental Sciences, 19(2), pp. 222–225. Available at: https://doi.org/ 10.1016/s1001-0742(07)60036-9.
- Wei, Z. et al. (2021) "A review on phytoremediation of contaminants in air, water and soil," *Journal of Hazardous Materials*, 403, 123658. Available at: https://doi.org/10.1016/j.jhazmat.2020.123658.
- WHO (2022) Food safety: Persistent organic pollutants (POPs). Geneva: World Health Organization. Available at: https://www.who.int/ news-room/questions-and-answers/item/food-safety-persistentorganic-pollutants-(pops) (Accessed: May 05, 2023).
- Xu, J. et al. (2020) "Oil-addicted biodegradation of macro-alkanes in soils with activator," *Biochemical Engineering Journal*, 159, 107578. Available at: https://doi.org/10.1016/j.bej.2020.107578.
- Yadav, B.K., Shrestha, S.R. and Hassanizadeh, S.M. (2012) "Biodegradation of toluene under seasonal and diurnal fluctuations of soil-water temperature," *Water Air and Soil Pollution*, 223(7), pp. 3579–3588. Available at: https://doi.org/10.1007/s11270-011-1052-x.
- Zamorska, J. and Kiełb-Sotkiewicz, I. (2021) "A biological method of treating surface water contaminated with industrial waste leachate," *Water*, 13(24), 3644. Available at: https://doi.org/ 10.3390/w13243644.